

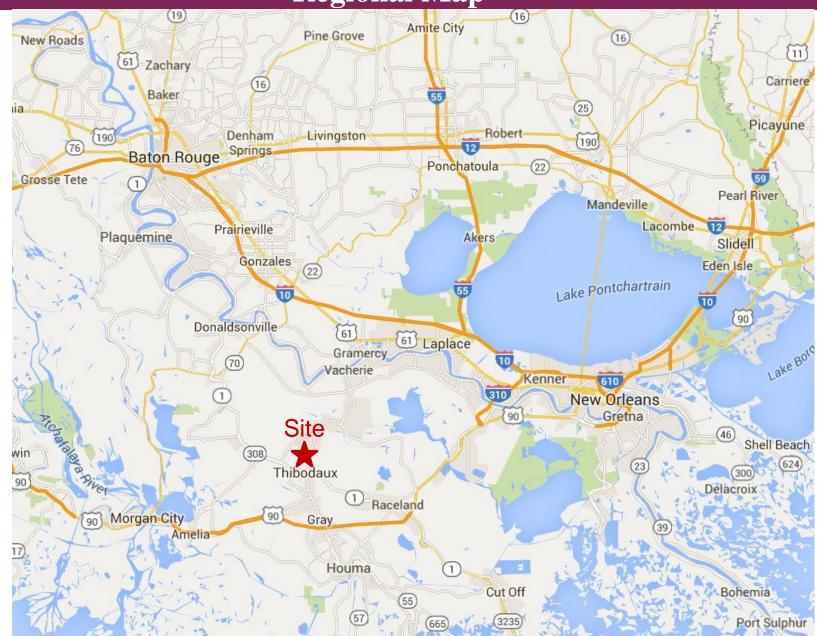
# Thibodaux Crossing

Thibodaux, LA

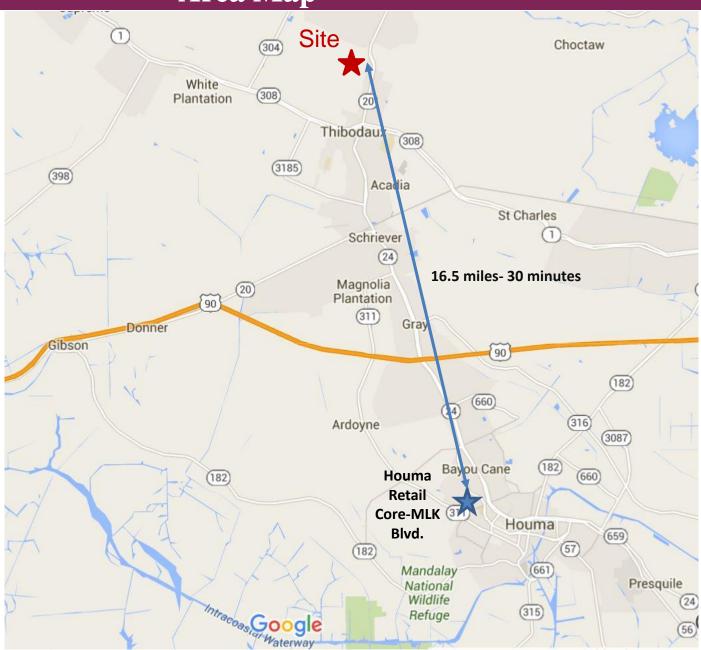
For information contact: Morrison Companies Jay Timon EVP-Real Estate 504-418-4189

jay@orrison-usa.com

**Regional Map** 



Area Map



### **Highlights**

#### THIBODAUX CROSSING

Thibodaux Crossing is a proposed community shopping and entertainment center located on LA Hwy 20 (Canal Blvd.) in Thibodaux, Louisiana.

Phase I of Thibodaux Crossing will consist of a new 10 screen movie theater and approximately 129,175 SF of retail anchored by national box retailers covering a range categories.

Retailers including Academy Sports (opened in 2016), Wal-Mart, and Lowe's are located immediately south of the Thibodaux Crossing Site on LA Hwy 20.

The Thibodaux Crossing Primary Trade Area includes residents living north of Hwy 90 in Lafourche and neighboring parishes. The trade area (see next page) has an estimated population of 95,161 and an average household income of \$63,527.

#### **REGION**

Lafourche Parish had an estimated population of 98,325 in July 2015. The city of Thibodaux has a diverse economic base that includes manufacturing (John Deere and Bollinger Shipyard), regional medical (Thibodaux Regional Medical) and higher education (Nicholls State University).

Nicholls State University had an enrollment of 6,164 students in the fall of 2015. It is home to the renowned Chef John Folse Culinary Institute and the Manning Passing Academy.

The Louisiana Workforce Commission reported an unemployment rate of 5.8% for Lafourche Parish in February 2016.

#### **MAJOR EMPLOYERS**

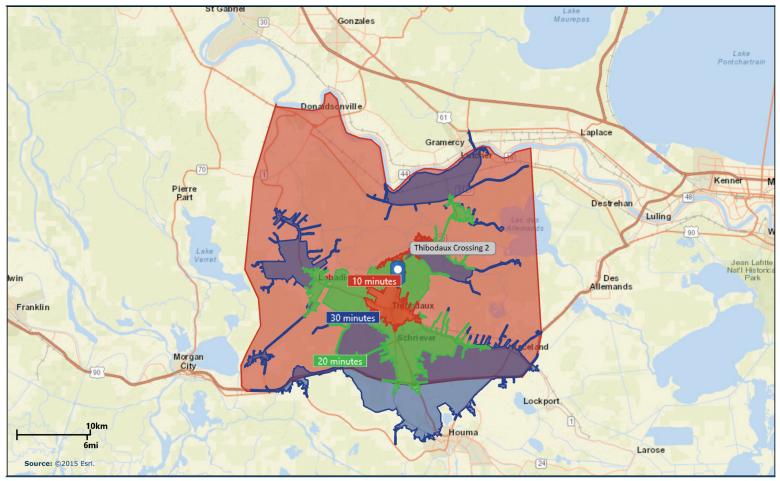
Bollinger Shipyard-2,100 employees Thibodaux Regional Medical-951 employees Nicholls State University: 715 employees John Deere- 500+employees Rouse's- 500+ employees

## Trade Area Map



#### Thibodaux Primary Trade Area over Drive Times

Thibodaux, LA



September 10, 2016

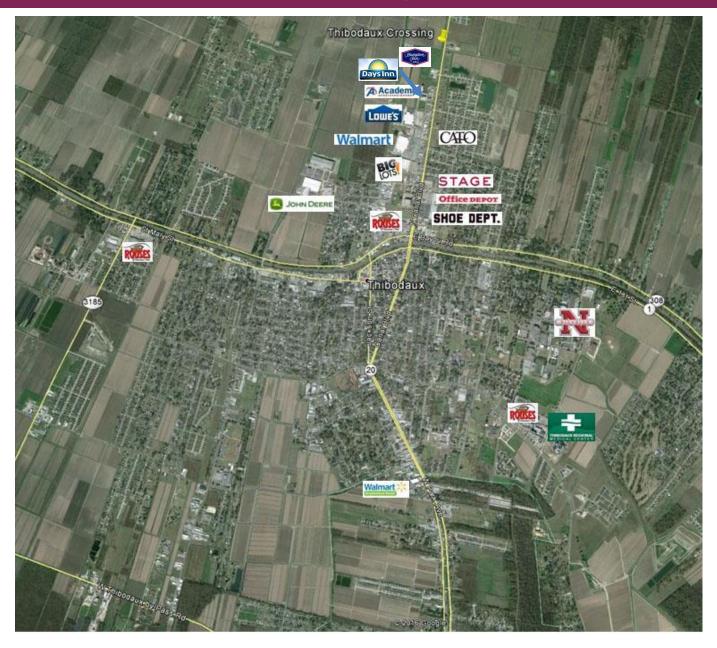
© 2015 Esri Page 1 of 1

### **Market Information**

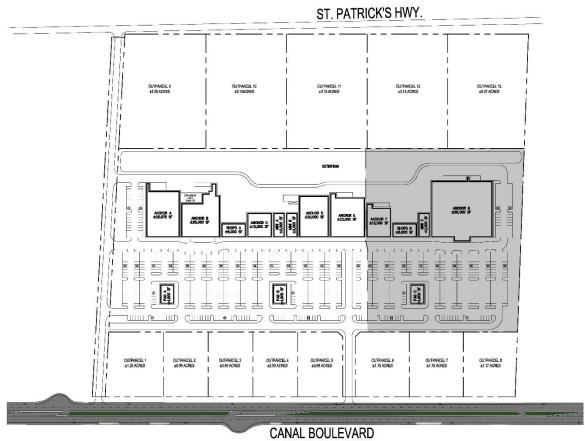
#### Other notable facts include:

- Ranked #16 Best Small Town to Visit in 2015 by Smithsonian Magazine.
- Hampton Inn and Days Inn hotels with a combined 210+ rooms are located less than ½ mile south of the proposed Thibodaux Crossing site on LA Hwy. 20.
- 2012 Lafourche Parish Taxable Retail Sales were \$947 million.
- 398 single family building permits were issued in Lafourche Parish in 2014.
- Chef John Folse Culinary Institute at Nicholls State University has an enrollment of approximately 300 students and operates out of a newly opened 33,000 SF facility.
- Hundreds of elite high school football athletes attend the Manning Passing Camp each summer at the Nicholls State University campus. The Manning family (Archie, Eli, Peyton and Cooper) and the camp staff are joined each year by a litany of former NFL players who participate in training sessions with the student athletes.

## **Market Retail Overview**



### Site Plan



(LA HWY 20)

### THIBODAUX CROSSING


Thibodaux, Louisiana



Jay Timon (504) 418-4189 jay@morrison-usa.com

PHASE 1 SITE DATA			
ANCHOR A	25.575 SF		
AND KIRCH AND HOUSE CONTROL OF AND HOUSE CONTROL CO	25,000 s.H 10,000 sF 20,000 sF 20,000 sF 5,000 sF 5,000 sF		
		FAD A	4,800 SF
		PAD B	4,600 SF
		TOTAL BULEING AREA	129,175 ST
		SHOPPING CENTER ACREAGE	±16.12 ACRES
		OLTPARCEL 1	+1.25 ACRES
		OUTFARGEL 2	±0.89 ACRES
OUTPARCEL 3	40.39 ACRES		
OUTPARCEL 4	40.99 ACRES		
OLIPARCEL 5	±0.99 ±0815		
OUTPARCEL 6	±1.19 ACRES		
OUTFARCEL 7	±1.19 ACRE:		
OLTPARCEL 8	+117 ACRES		
OLIPARCH S	+3.26 ACM15		
OUTPARCEL 10	±3.15 ACRES		
OUTPARCEL 11	a316 ACRES		
OUTPARCEL 12	±3.15 ACRES		
OUTPARCEL 13	±306 ACRE		
TOTAL PHASE I ACREAGE	±40.95 ACRE		
ZON NG	C 2 HEAVY COMMERCIAL DISTRICT		
PARKING SPACE DIMENSION REQUIRED	10×20		
PARKING REGUIRED	2.90/1.900 SF = 258 SPACE:		
PARKING PROVIDED	4:32/1:000 &F RETAIL - 558 SPACES		

PHASE 2 SITE DATA	
ANCHORE	12,000 97
ANCHOR G	55,000 SF
MPII G	5.000 s
SHOPS 5	6 0 IX SF
PAD C	4 800 SF
TCTA, SUILDING AREA	#2,810 S
SHOFFING CENTER ACREAGE	±3.05 ACRES
<b>火张斯</b> 侯	G21EWY COMMERCIAL DISTRICT
PARKING SPACE DIMENSION REQUIRED	11×20
PARKING REQUIRED	200/1,000 SF = 165 SPACES
PARKING PROVIDED	4 45/1,000 SE RE All - 369 SPACES



SP-1 May 10, 2016